



OUTLINE COPPER

Kitchen Sinks Code: 6602 008



DETAILS

Coloring	Copper
Edge/Installation Type	Flush-mount Top-mount
Material	AISI 304 stainless steel
Texture	Brushed in line
Base	90 cm
Dimensions	873x513 mm
Standard fittings	Fixing hooks, gasket, drain, overflow and siphon, boxed packing
Mixer holes	2 standard holes - 3rd hole on request
Built-in hole	View technical data sheet



Drainer	No
Number of bowls	1 bowl
Waste fitting	3,5" drain

EQUIPMENT

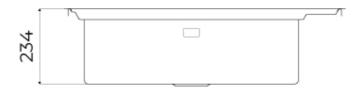
8407 122 - Space Push automatic waste fitting 8100 606 - Black grid 8100 607 - Black grid

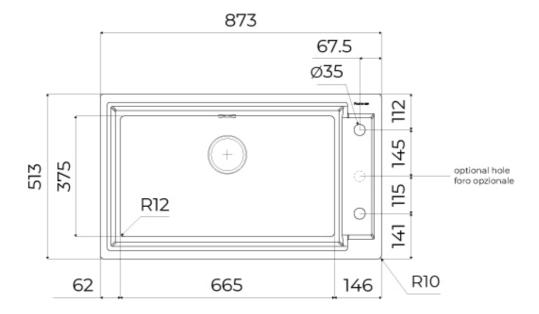
FEATURES

Deep bowls	This bowls reach an important depth, over 20 cm, thanks to the advanced production technology, that can be offer great capiency and practicity in all the washing operations.
High thickness	1mm thick steel. A significant thickness, which guarantees the maximum sturdiness and durability.
Perimetral overflow	The overflow is always a security on the Foster sinks that prevents the overflow of water in case of oversights. The perimeter drain solution improves aesthetics thanks to its square and essential shape.
Small radius	Bowls with squared shapes with a modern design and an increased capacity, for a minimal aesthetics connected with an extreme practicity.
Space waste fitting	The elegant SPACE steel cap closes the drain and leaves no visible residues collected in the basket below. Space also has a small footprint and allows the optimal use of the under-sink compartment.

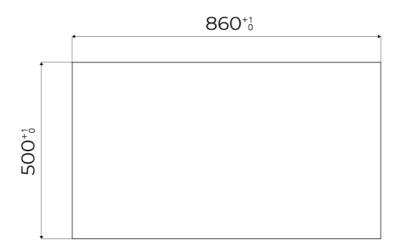
TECHNICAL DATA

Foster ==



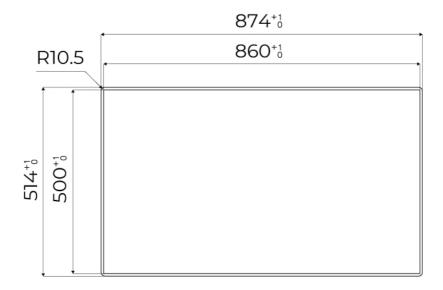


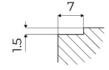
Foster ==



FTS - cut out

FT - cut out





Foster ==

GALLERY









EQUIPMENT



Black Grid 8100 606



Black Grid 8100 607



Space Push Copper automatic waste fitting 8407 122

OPTIONAL ACCESSORIES



Stainless steel basket 8611 000



Stainless steel perforated tray 8156 000



Walnut-wood chopping board 8642 004



RECOMMENDED PAIRINGS



OUTLINE GAS - COPPER 7440 008



VELA PLUS COPPER satin 8498 128